

Volume 2 - Issue 1

## Division of Research, Planning, and Institutional Effectiveness

Our mission is to provide leadership for continuous improvement by coordinating the college's planning processes, offering support for the professional development of employees, and providing data to support decision-making.

## Table of Contents

Page 2 AB 705 and AB 1705 Updates Page 2 Fall 2022 Student Transfers Page 3 **Summer 2023 Analysis** Page 3 **Contact Us** Page 3 

## What We Do







Fun Facts for Fall 2023



**Grants** 



**Accountability** 



Surveys

And so much more!



## Visit Our Website



## Submit a Research Request



## Intent to Apply for a Grant Form

## What's New

#### **Data Coaches**

Do you value data-informed decision making? Do you enjoy talking about data with others? If so, fill out the <u>Data Coaching Program Interest</u> Form! Starting in spring 2024, we will have a multi-week program to train the first group of Data Coaches here at Valley.

#### **Detailed Demographics Dashboard**

We've created a dashboard to view the most detailed race/ethnicity provided to us by students, including races/ethnicities such as Japanese, Ethiopian, Cherokee, and many more! This dashboard is only available to SBVC employees with prior access. To request access, please reach out to <a href="mailto:sbvcresearch@valleycollege.edu">sbvcresearch@valleycollege.edu</a>.



## Fun Facts for Fall 2023



#### **Enrollment is Up**

10.5% for Headcount and 16.6% for Seat Count from Fall 2022 to Fall 2023

73% Part-Time



#### 75% Enrolled Online

Three-Quarters

Are Enrolled in At Least

Online Course **Three-Quarters of Students** 

27% New Students



#### 18 & 19 Years Old

Are the Most Common Ages of Our Students (9.5% each)



#### 60% Persisted

From Spring 2023 to Fall 2023



data as of 8/29/2023



#### **59% First-Generation**

The Majority of Students are First-Generation

Where Part-Time is Defined



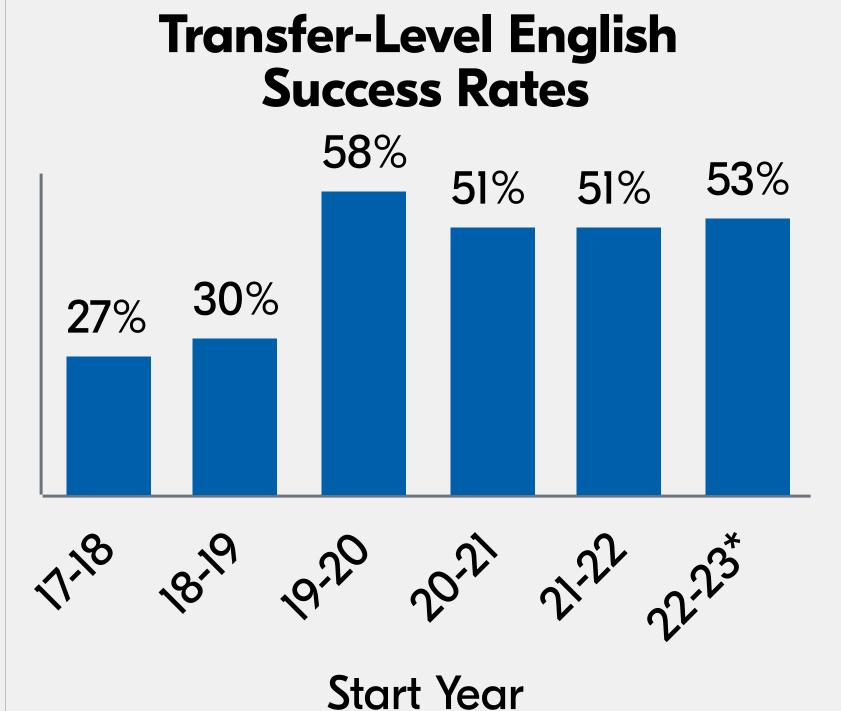



## AB 705 and AB 1705 Updates

Since the implementation of AB 705, transfer-level completion rates for both math and English have increased. This increase has been observed across all races; however, the gaps still remain.

#### What Is AB 705?

AB 705 requires community colleges to place students into math and English courses that maximize the probability that they complete transferlevel courses within one year.



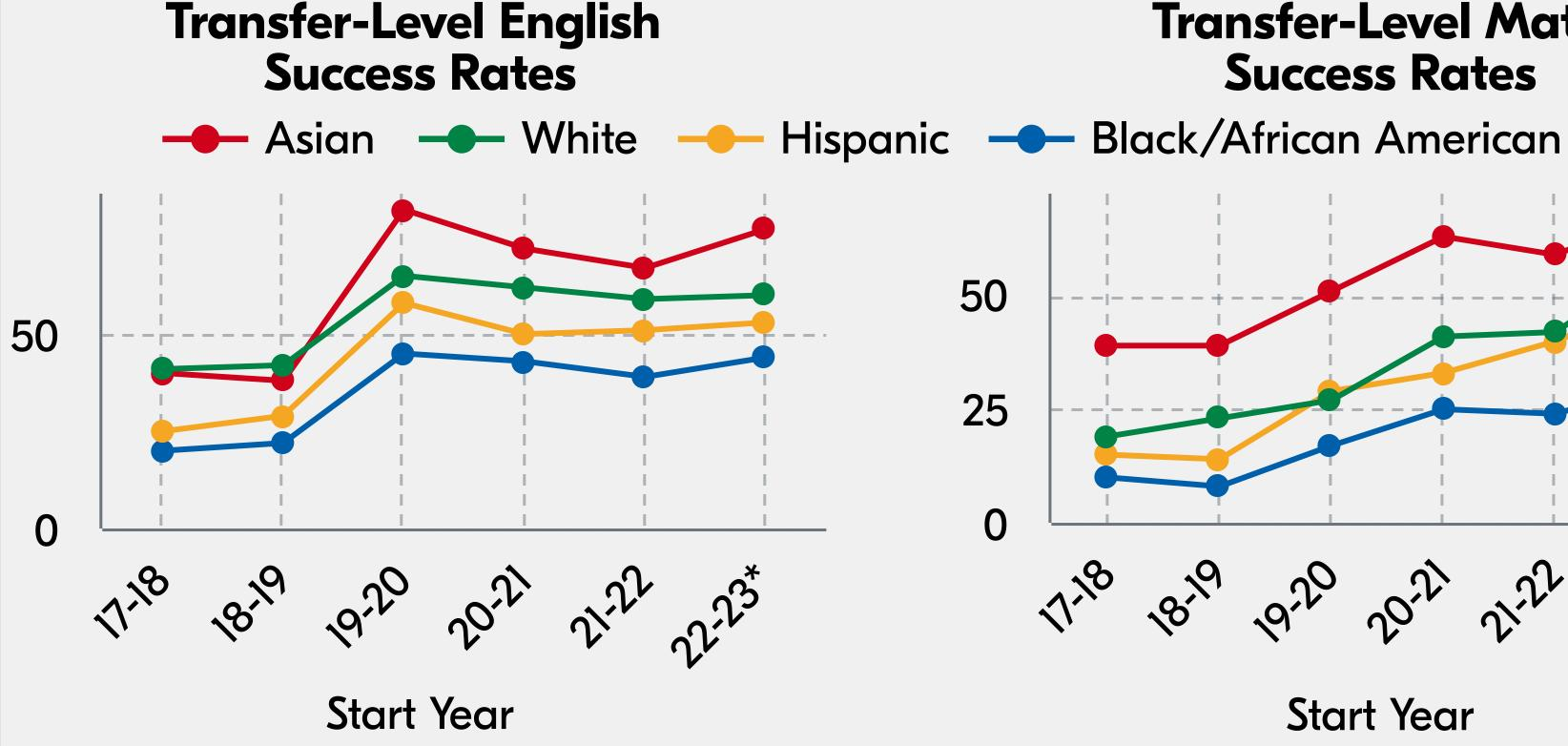


#### **What Is AB 1705?**

AB 1705 specifies that community colleges must place students into transfer-level courses required for their academic program.

#### Click for more information

\*Only students that started in summer 2022 or fall 2022 are included.

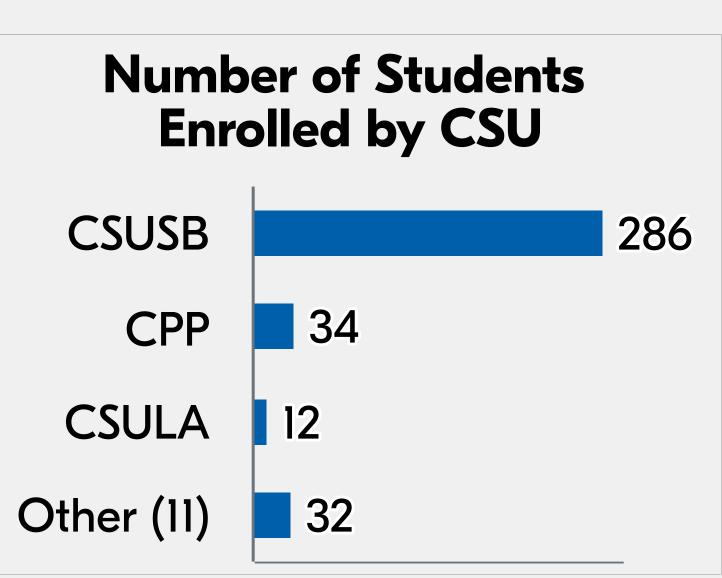


# **Transfer-Level Math Success Rates** 50 25 0 **Start Year**

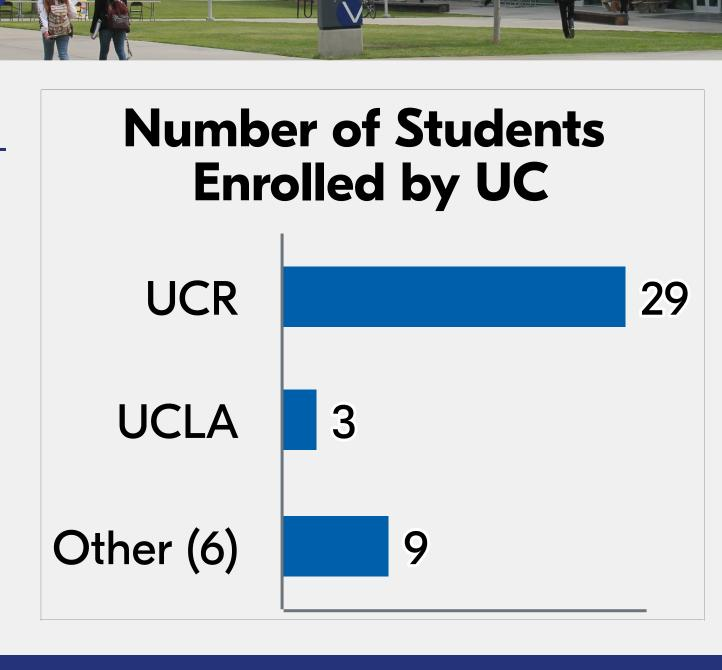


## Fall 2022 Student Transfers









# Summer 2023 Analysis 7,437

Valley offered free books and tuition during the summer 2023 term.

The following may not be a result of the free books and tuition, but it is a possible explanation.

Source: **SBVC** Dashboards

# 7,437 Students Enrolled

This is the highest summer enrollment in over 10 years.



#### 64% Fill Rate

This is a 5 percentage point increase from summer 2021 and summer 2022.



#### Contact Us

Dr. Joanna Oxendine
Dean with Grants Oversight
joxendine@valleycollege.edu

Shyla Cobbett

Administrative Assistant

scobbett@valleycollege.edu

Christie Gabriel-Millette
Sr. Research & Planning Analyst
cgabriel@valleycollege.edu

Samantha Homier
Research Analyst
shomier@valleycollege.edu

Vinnie Wu
Research Analyst
<a href="mailto:vwu@valleycollege.edu">vwu@valleycollege.edu</a>

#### Rania Hamdy POD Coordinator

rhamdy@valleycollege.edu

Girija Raghavan

Accountant

graghava@valleycollege.edu

Alicia Christopher P/T Project Assistant 3

achristopher@valleycollege.edu

